

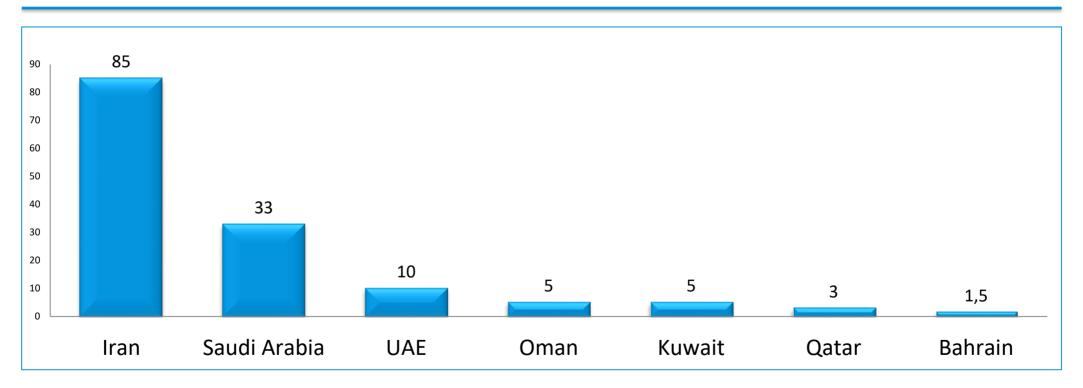




### **Population**

Total estimated population of the Gulf region for 2023 is 142,5 million

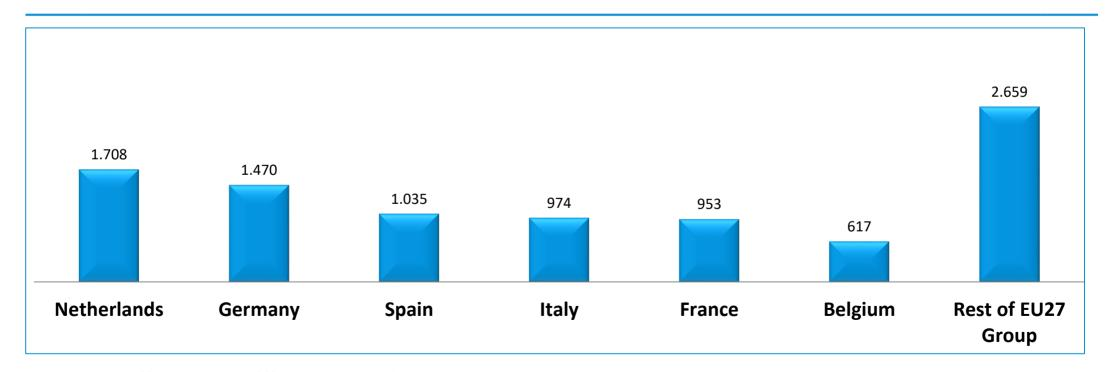
**Gulf Region: Population by country in 2023 (in million)** 



Sources: National Authorities, GTAI Estimate \*) GCC countries plus Iran

EU27 Group: Netherlands and Germany were the top 2 countries in exporting food to the Gulf region in 2022

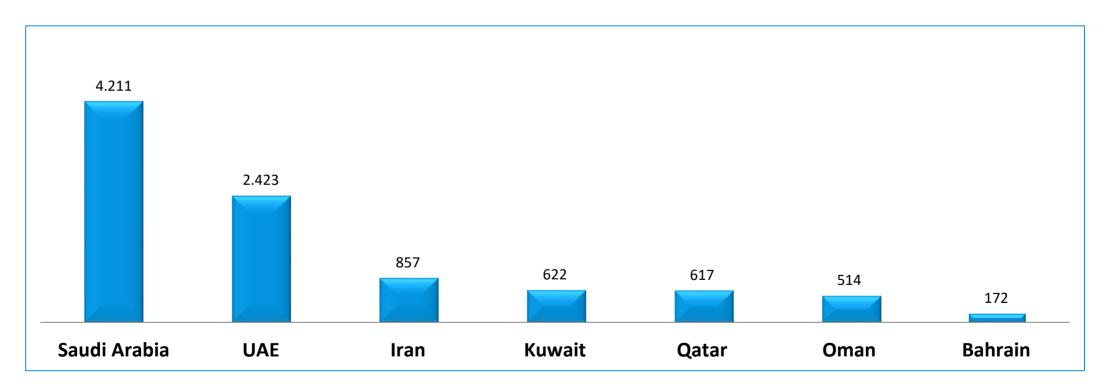
**EU27 Group: Total Food Exports to the Gulf Region in 2022 (in € million)** 



Source: Eurostat \*) SITC 00 - 09. \*\*) GCC countries plus Iran

EU27 Group: Total food exports to the Gulf region in 2022 were €9.4bn

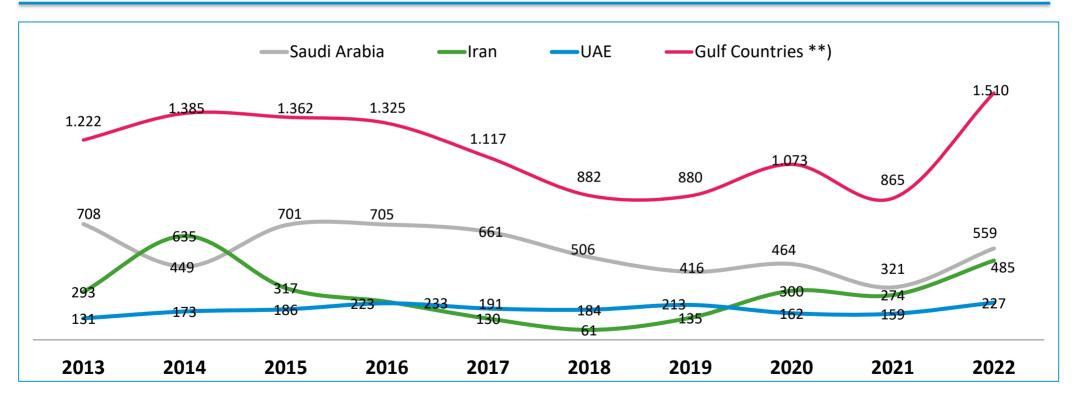
**EU27 Group: Total Food Exports to the Gulf Region in 2022 (in € million)** 



Source: Eurostat \*) SITC 00 – 09 \*\*) GCC countries plus Iran

Germany: The highest food export to the gulf region was recorded in 2022

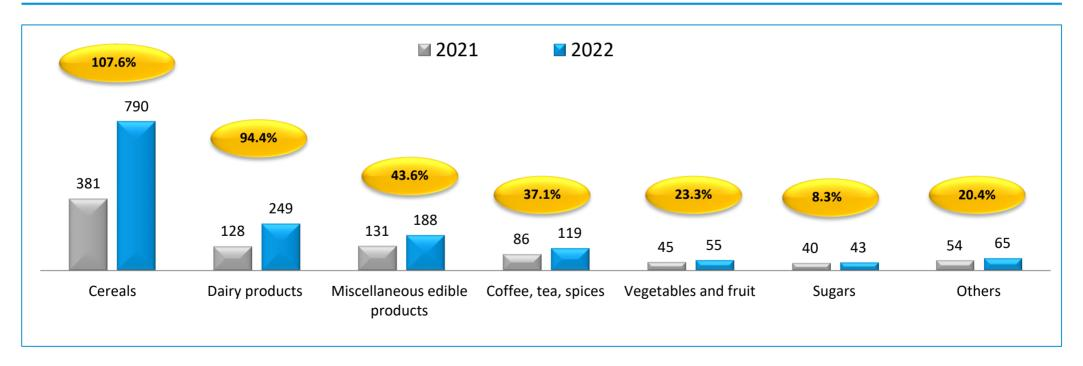
#### **Germany: Food Exports to the Gulf Region (in € million)**



Source: Destatis \*) SITC 00 – 09, 11 \*\*) GCC countries plus Iran

Food exports from Germany to the gulf region in 2022 rose 74.5% from the previous year and stood at €1.5bn

**Germany: Food Exports to the Gulf Region (in € million)** 

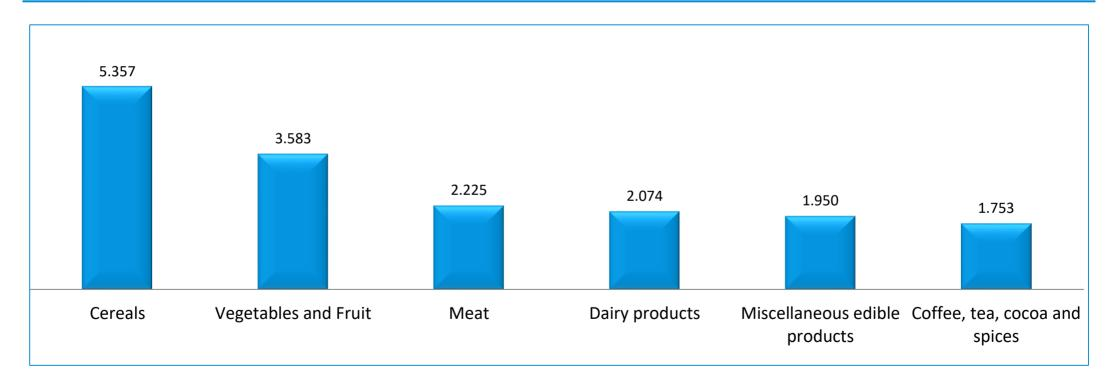


Source: Eurostat \*) SITC 00 - 09, 11 \*\*) GCC countries plus Iran

# Saudi Arabia

Cereals, followed by vegetables and fruit were the top food imports of Saudi Arabia in 2021

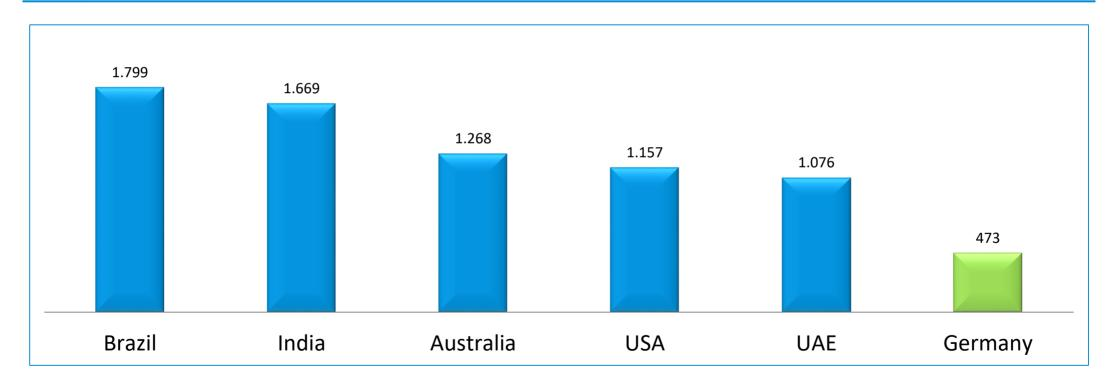
Saudi Arabia: Total Food Imports by Product Groups in 2021 (in \$ million; total 20,6 billion US\$)



Source: General Authority for Statistics

#### Saudi Arabia food imports from Germany had a total of \$473 million in 2021

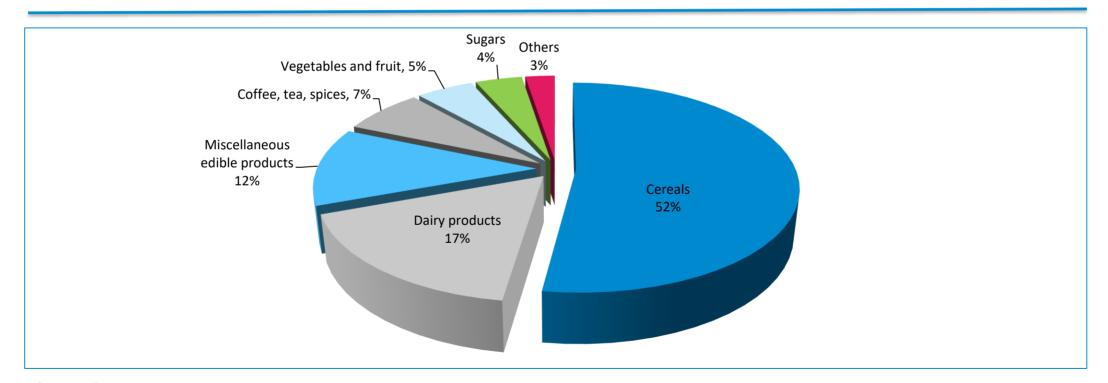
Saudi Arabia: Total Food Imports by Top Countries in 2021 (in \$ million)



Source: General Authority for Statistics

Germany: Top food group exported to **Saudi Arabia** in 2022 was cereals including wheat and barley

Germany: Food Exports to Saudi Arabia by Share in 2022 (in %; total 559 million Euro)

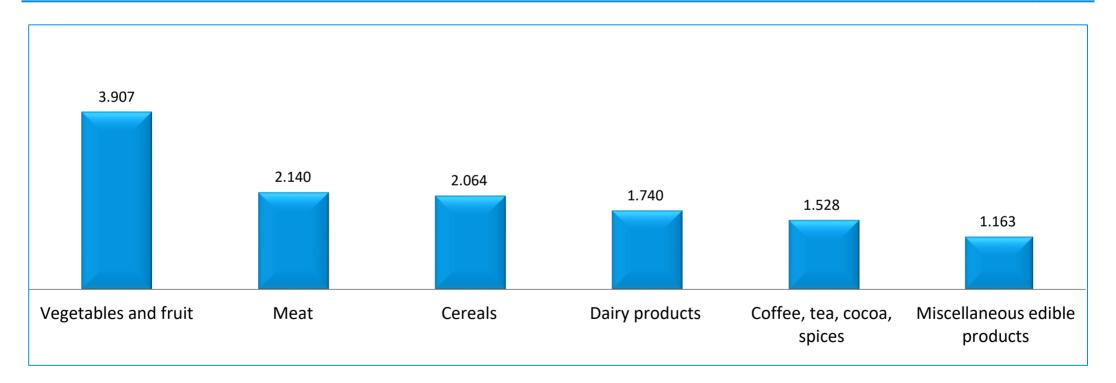


Source: Eurostat

# UAE

#### UAE food imports in 2021 were \$15,939 million

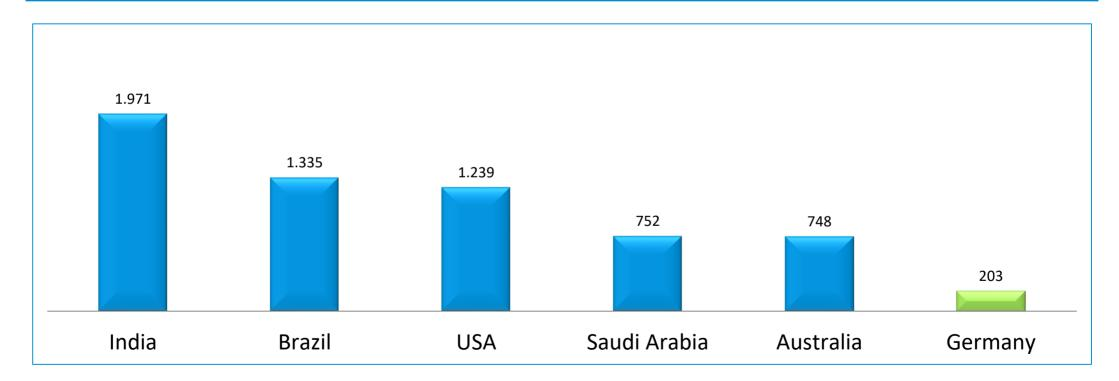
**UAE: Total Food Imports in 2021 (in \$ million; total 15,9 billion US\$)** 



Source: Federal Competitiveness and Statistics Authority

#### India was UAE's #1 food import partner in 2021

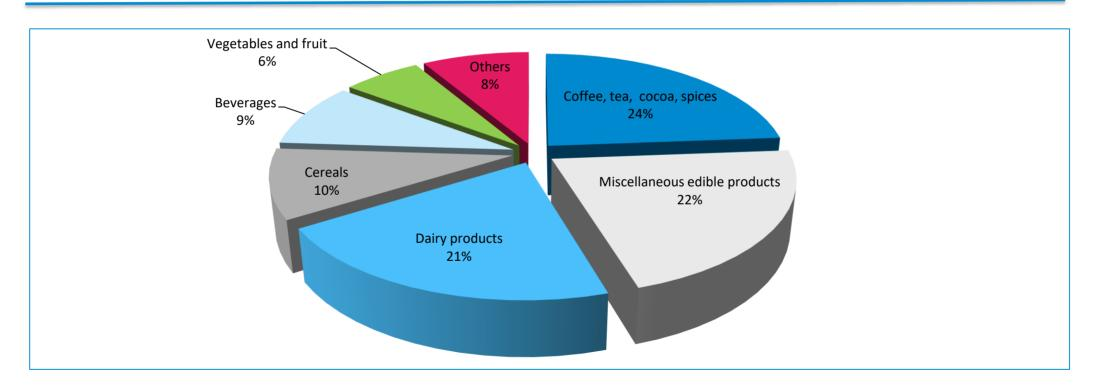
**UAE: Total imports by top country in 2021 (in \$ million)** 



Source: Federal Competitiveness and Statistics Authority

Germany: Coffee, tea, and dairy products had a share of 45% of food exports to the **UAE** in 2022

Germany: Food Exports to the UAE by Share in 2022 (in %; total 227 million Euro)

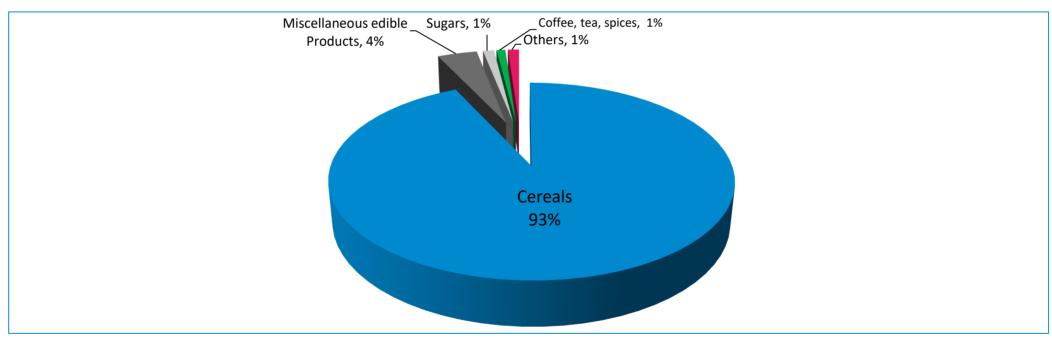


Source: Eurostat

# Iran

Germany: Wheat had the lion share of food exports to **Iran** in 2022

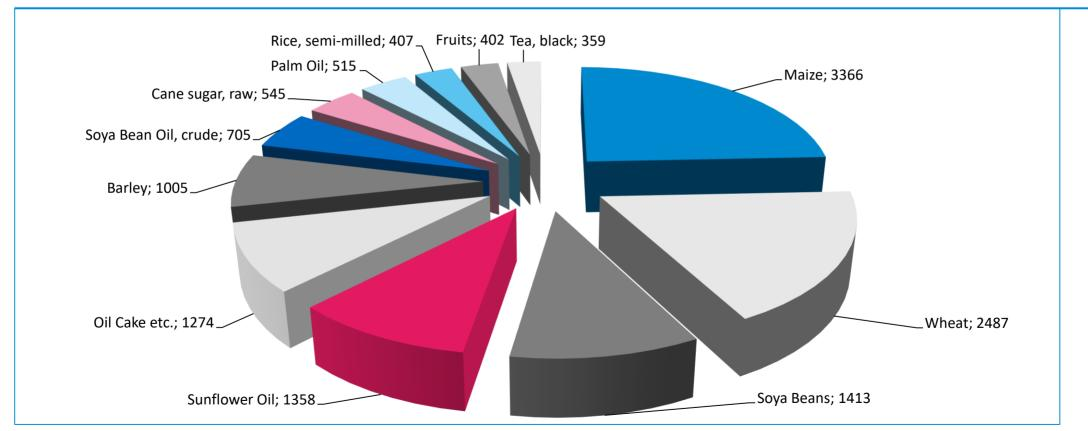
Germany: Food Exports to Iran by Share in 2022 (in %, total 485 million Euro)



Source: Eurostat \*) SITC 041 Wheat (including spelt) and meslin, unmilled

### **Iran: Food Imports**

Iran: Main products 2021/2022 (million US\$)



Source: Islamic Republic of Iran Customs Administration (IRICA)

## **Trends**

- Increase in Agricultral Production (New Technologies)
- Investments in Food Processing
- Investments in Fish Farming
- Reducing Imports of Processed Food
- Regional Food Trade
- Population Growth

#### **Contact Us**

Germany Trade & Invest is the Economic Development Agency of the Federal Republic of Germany. The company helps create and secure extra employment opportunities, strengthening Germany as a business location. With more than 60 offices in 53 countries and its network of partners throughout the world, Germany Trade & Invest supports German companies setting up in foreign markets, promotes Germany as a business location and assists foreign companies setting up in Germany.

Robert Espey
T +971 (0)4 432 9340
robert.espey@gtai.eu
Ubora Tower, Office 2701
Business Bay
Dubai / United Arab Emirates

Supported by the Federal Ministry for Economic Affairs and Climate Action on the basis of a decision by the German Bundestag.

<sup>©</sup> Germany Trade & Invest